
#### **PRE-PRIMARY**

## **AUGUST ASSIGNMENT**

#### WEEK-4





MAKE THIS RAINBOW WITH PICTURES OF COLOURFUL FRUITS AND VEGETABLES ACCORDING TO THE COLOURS OF RAINBOW......

TAKE PICTURE ALONG WITH YOU AND SEND TO YOUR TEACHER.

**Comparing Objects(Games of sizes)** 

With your toys...

**1.Pick up toys of different sizes and identify which one** is bigger and which one is smaller.

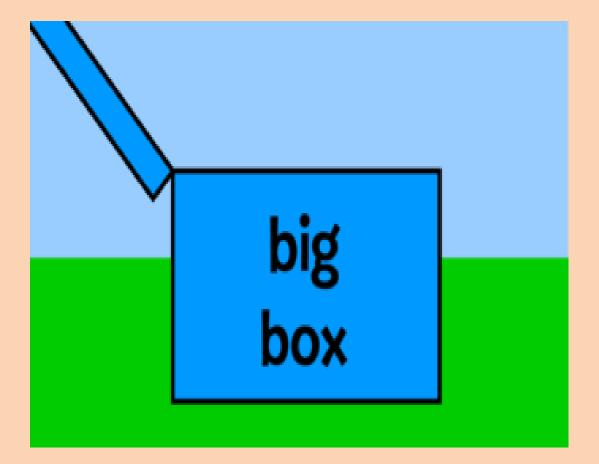
2.You can start with your toys like balls and cars and dolls etc..

**3.You can even** observe the **household articles like books and jars.** 

**4.Put all the big objects in one box andsmall objects in another**.









Janmashtami is around the corner and the festive vibe is hard to miss.....

Let's Create a Krishna village model

1.You can make the characters with clay or dough or small puppets with papers.

- 2. You can use your toy animals
- 3. Huts can be made with matchboxes.
- 4. Use dry leaves and grass.



For more options look at the pictures given below:



Make it, click it and send pictures to your teacher.




To stay fit at home practice these simple exercises everyday to keep yourself healthy and active.

Follow the link given below

https://www.youtube.com/watch?v=oc4QS2USKmk&t=103s

# **Vegetables sorting game:-**



# Take coloured printout and do this game.